SOUND Mode

This is the default mode on booting up. The display shows the current selected Sound number. + & - buttons change the Sound to the next or previous ones. Number input buttons enter Sound numbers.

STYLE Mode

The display shows the current selected Style number. + & buttons change the Style to the next or previous ones. Number input buttons enter Style numbers. In this mode, you can play music with accompaniment.

With CHORD button engaged, you get full music accompaniment. See Chord Detection to understand how to input chords. Without CHORD, you get a Rhythm-only accompaniment.

AutoChord

With AutoChord engaged, you get full music accompaniment and chords change automatically. It is possible to change the chord change characters by keybed commands.

A/B Button

This button flips between two different song sections while a Style is playing.

Svnc-Start

When engaged, the accompaniment can start right on your first hit on the kev(s).

SONG Mode

The display shows the current selected Song number. + & buttons change the Song to the next or previous ones. Number input buttons enter Song numbers.

Melody Cancellation

This keyboard has the ability to cancel the melody line from the onboard Songs, using a Function keybed command. This helps you practice the right hand playing.

Specifications

Keyboard

Other Features Metronome, Sustain, Song Melody On/off, Style 37 Mini

Sync-start, Octave, Transpose and Tuning adjustments

Display LED

Connectivity 1 x USB-C Power Input

1 x Stereo Mini Headphones Output

Max. Polyphony 64

Speakers 1 x 8 cm

Sound Amplifier 200

Style

Power USB-C 5V or 4 x AA Batteries 120

Weight

Dimensions

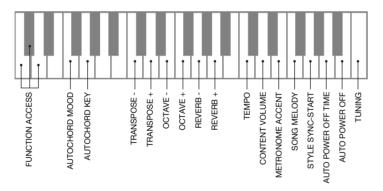
Song 490 x 186 x 60 mm

100

1.05kg Tempo

Function

Press and hold C1, C#1 and D1 keys at the same time to engage Function parameter access. Release the keys to disengage Function.



No	.KEY	PARAMETER	RANGE	DESCRIPTION
1	C4	TUNING	-50 ~ +50 (cents)	Press this key and then use + & - buttons to change the keyboard tuning by a cent step.
2	B3	AUTO POWER OFF	On, off	Press this key to engage and disengage the auto-power off alternately.
3	A3	AUTO POWER OFF TIME	5, 10, 15, 30,	Press this key to set the duration for which there is no input until the power turns off
			60, 120 (mins)	automatically.
4	G3	STYLE SYNC-START	On, off	Press this key to turn Sync-start on and off alternately.
5	F3	SONG MELODY	On, off	Press this key to turn the Song main melody track on and off alternately for practicing.
6	E3	METRONOME ACCENT	0 ~ 16	Press this key and then use + & - buttons to change the accent for Metronome.
7	D3	CONTENT VOLUME	0 ~ 15	Press this key and then use + & - buttons to adjust volume for Metronome, Style and Song.
8	C3	TEMPO	5 ~ 320 (BPM)	Press this key and then use + & - buttons to adjust tempo for Metronome, Style and Song.
9	A2 & G2	REVERB LEVEL	0 ~ 10	Press A2 to increase or press G2 to decrease the global reverb level.
10	E2 & F2	OCTAVE UP & DOWN	-2 ~ +2	Press F2 to increase or press E2 to decrease the keyboard octave setting.
11	C2 & D2	TRANSPOSE UP & DOWN	-12 ~ +12	Press D2 to increase or press C2 to decrease the keyboard transposition setting.
				Press the two keys together to set back to default.
12	G1	AUTOCHORD KEY	-5 (G) ~ +6 (#F)	Press this key and then use + & - buttons to shift the AutoChord root key setting.
				Press the two keys together to set back to default.
13	F1	AUTOCHORD MOOD	Normal, dark	Press this key to rotate through 2 different mood settings, the chords selected in the music
				change accordingly.

MINI KEYBOARD

OWNER'S MANUAL

THE FCC REGULATION WARNING (for the USA)

NOTE: This equipment has been tested and found to comply with the limits for a Class B digital device, pursuant to Part 15 of the FCC Rules. These limits are designed to provide reasonable protection against harmful interference in a residential installation. This equipment generates, uses, and can radiate radio frequency energy and, if not installed and used in accordance with the instructions, may cause harmful interference to radio communications. However, there is no quarantee that interference will not occur in a particular installation. If this equipment does cause harmful interference to radio or television reception, which can be determined by turning the equipment off and on, the user is encouraged to try to correct the interference by one or more of the following measures:

- Reorient or relocate the receiving antenna.
- Increase the separation between the equipment and receiver.
- Connect the equipment into an outlet on a circuit different from that to which the receiver is connected.
- Consult the dealer or an experienced radio/TV technician for help. If items such as cables are included with this equipment, you must use those included items.

Unauthorized changes or modification to this system can void the user's authority to operate this equipment.

CAUTION

The normal function of the product may be disturbed by Strong Electro Magnetic Interference. If so, simply reset the product to resume normal operation by following the owner's manual. In case the function could not resume, please use the product in other location.

Keep this manual

After reading this manual, please keep it for later reference.

PRECAUTIONS

Location

Using the unit in the following locations can result in a malfunction.

- In direct sunlight
- Locations of extreme temperature or humidity
- Excessively dusty or dirty locations
- Locations of excessive vibration
- Close to magnetic fields

Power Supply

Please connect the designated USB power adapter to an AC outlet of the correct voltage.

Do not connect it to an AC outlet of voltage other than that for which your unit is intended.

Interference with other electrical devices

Radios and televisions placed nearby may experience reception

Operate this unit at a suitable distance from radios and televisions.

Care

If the exterior becomes dirty, wipe it with a clean, dry cloth. Do not use liquid cleaners such as benzene or thinner, or cleaning compounds or flammable polishes.

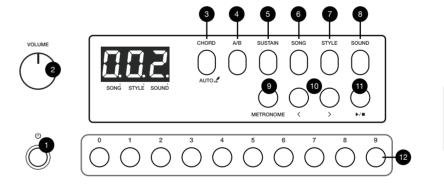
Handling

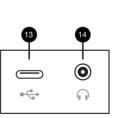
To avoid breakage, do not apply excessive force to the switches or

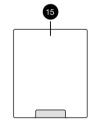
Keeping foreign matter out of your equipment

Never set any container with liquid in it near this equipment. If liquid gets into the equipment, it could cause a breakdown, fire, or electrical

Be careful not to let metal objects get into the equipment.







1. Operation

1 Press this button to turn Power on or off.

Note: In order to save energy, the instrument will automatically shut down after 30 minutes of not being used. You can turn off the power protection by using a keyboard command.

- 2 Turn this knob clockwise to increase or counter-clockwise to decrease the output volume.
- 3 Press this button to engage music accompaniment on or off. Long-press this button to engage AutoChord, then press to exit.
- 4 In Style playing, switch between section A and B.
- 5 Press this button to turn the sound Sustain on or off.
- 6 ~ 8 Press any of these buttons to enter the labelled mode.
- Press this button to start or stop Metronome.

- Press either of these buttons to select the next or previous Sound, Style or Song content, depending on the current selected mode. Combined with other buttons, these buttons also change various parameters.
- 11 Press this button to start or stop the current selected Style or Song.

Note: Under the default Sound mode, Style gets played back.

2 Enter a 3-digit number to access the desired content number, Sound, Style or Song depending on the currently selected mode.

Note: When inputting a 1-digit number or 2-digit, type the number and wait for a few seconds till it's recognized by the keyboard.

2. Back & Bottom Panels

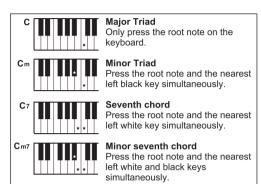
- 13 USB Power Input: For connecting an USB-C cable to power the keyboard.
- 14 Phones Output: For connecting headphones or earphones.
- 15 Battery Compartment: For installing 4 x AA batteries to power the keyboard.

^{*} All specifications and appearances are subject to change without notice.

Chord Detection

When CHORD is engaged, the keybed area from C1 to C2 becomes the chord input area. This keyboard can detect chords by one, two keys or three, offering major, minor, seventh, and minor seventh chords. Refer to the relevant image below for details.







33	Reecho Bell
34	Glockenspiel
35	Children's Song
36	Analog Bell
37	Music Box
38	Vibraphone
39	Vibraphone / W
40	Vibraphone & Bell
41	Marimba
42	Sine Marimba
43	Wood Drum
44	Rotating
45	Xylophone
46	Tubular Bells
47	Dulcimer
ORG	AN
48	Drawbar Organ
49	Stereo Drawbar Organ
50	Percussive Organ
51	Percussive Organ Detuned
52	Rock Organ
53	Church Organ
54	Octave Church Organ
55	Octave Church Organ 2
56	Finale
57	Digital Organ
58	Analog Organ
59	Reed Organ
60	Stereo Reed Organ
ACC	CORDION
61	Accordion
62	Accordion 2
63	Stereo Accordion
64	Harmonica
65	Dark Harmonica
100	M. 1.1.5. Div. 15
168	Modulation Distortion

						_
GUI	TAB	99	Viola		134	T
66	Nylon Guitar	100	Cello	\dashv	135	+
67	Chorus Nylon Guitar	101	Contrabass		136	t
68	Stereo Nylon Guitar		Tremolo Strings		137	t
69	Steel Guitar	103	Pizzicato Strings		WO	O
70	12 String Guitar		Orchestral Harp	\neg	138	Ī
71	Jazz. Guitar		Timpani		139	Ţ,
72	Clean Guitar		Timpani 2	\neg	140	t
73	Stereo Clean Guitar		Strings Ensemble		141	t
74	Chord Clean Guitar	108	Strings Ensemble 2		142	t
75	Muted Guitar	109	Stereo Strings		143	t
76	Overdrive Guitar	110	Synth Strings		144	t
77	Distortion Guitar	111	Stereo Synth Strings		145	Ī
78	5Th Distortion	112	Stereo Synth Strings 2		146	T
79	5Th Distortion 2	113	Analog String		147	T
80	Analog Distortion	114	Slow Strings		148	T
81	Analog Distortion Wah	115	Slow Strings 2		149	T
82	Guitar Harmonics	116	Choir Aahs		150	Γ
BAS	SS		Stereo Aahs		151	T
83	Acoustic Bass	118	Stereo Aahs 2		152	
84	Acoustic Bass 2		Synth Voice		153	ľ
85	Jazz Style	120) HK 80's		154	Ī
86	A.Bass & Mute G.T.	121	Orchestra Hit		SYN	11
87	Finger Bass	BR	ASS		155	Γ
88	Velocity Bass	122	Trumpet		156	Ţ,
89	Pick Bass		Dark Trumpet		157	Γ
90	Mute Pick Bass	124	Wah Trumpet		158	Γ.
91	Fretless Bass	125	Trombone		159	T
92	Slap Bass	126	Tuba		160	Γ
93	Slap Bass 2	127	Muted Trumpet		161	Ī
94	Synth Bass	128	Horn		162	Ī
95	Synth Bass 2		Stereo Synth Brass		163	Ţ,
96	Synth Bass 3	130	Brass Ensemble		164	
STF	INGS & ORCHESTRAL		Majestic Unison		165	
97	Violin	132	Synth Brass	_]	166	
98	Violin 2	133	Synth Brass 2		167	Γ
				_		

134	Analog Brass				
135	Analog Brass 2				
136	Dynamics Analog Brass				
137	Octave Synth Brass				
WO	ODWIND				
138	Soprano Sax				
139	Alto Sax				
140	Tenor Sax				
141	Baritone Sax				
142	Oboe				
143	English Horn				
144	Bassoon				
145	Clarinet				
146	Piccolo				
147	Flute				
148	Flute 2				
	Recorder				
150	Pan Flute				
151	Shakuhachi				
152	Shakuhachi 2				
153	Whistle				
154	Ocarina				
SYN	ITH				
	Square Lead				
156	Analog Lead				
157	Lead Sine				
158	Analog Electric				
159	Sine Solo				
160	Sawtooth Lead				
161	Stereo Sawtooth				
	80's Synth				
163	Analog Signal				
164	Calliope Lead				
165	Grand				
166	Chiff Lead				
167	Fruity Lead				

168	Modulation Distortion				
169	69 Analog Filter				
170	Bass & Lead				
171	New Age Pad				
172	Praise				
173	Dunhuang				
174	Phase Shift				
175	Warm Pad				
176	Analog Pad				
177	Electric Pad				
178	Metallic Pad				
179	Dream				
180	Background				
ETH	NIC				
181	Sitar				
182	Banjo				
183	Shamisen				
184	Koto				
185	Kalimba				
186	Bagpipe				
187	Fiddle				
188	Shania				
SFX					
189	Reverse Cymbal				
190	Breath Noise				
191	Seashore				
192	Bird Tweet				
193	Telephone Ring				
194	Helicopter				
195	Applause				
196	Gunshot				
197	Fall				
DRU	MS				
198	Standard Drum Set				
199	Rock Drum Set				
200	Electronic Drum Set				

Style list			Blues Shuffle-2			
BEAT & POP			Rock Shuffle			
1	8 Beat 1	36	Rock Shuffle-2			
2	8 Beat 1-2	37	Charleston			
3	8 Beat2	DA	NCE			
4	60's 8 Beat	38	Disco			
5	60's 8 Beat-2	39	Disco-2			
6	8 Beat Ballad	40	Disco Funk			
7	8 Beat Ballad-2	41	Disco Funk-2			
8	8 Beat Rock	42	Dance			
9	8 Beat Rock-2	43	Dance-2			
10	16 Beat	44	House			
11	16 Beat-2	45	House-2			
12	16 Beat Pop	46	Rap			
13	16 Beat Pop-2	47	Rap-2			
14	16 Beat Shuffle	48	Euro Beat			
15	16 Beat Shuffle-2	49	Euro Beat-2			
16	Ballad	50	Нір Нор			
17	Slow Ballad	51	Hip Hop-2			
18	Slow Ballad-2	52	Techno			
ROCK		53	Techno-2			
19	9 Rock		SOUL & FUNK			
20	Rock-2	54	Funky Pop			
21	Pop Rock	55	Funky Pop-2			
22	Pop Rock-2	56	Jazz Funk			
23	Fast Rock	57	Jazz Funk-2			
24	Fast Rock-2	58	Cool Funky			
25	Slow Rock	59	Soul			
26	Slow Rock-2	60	Soul Blues			
27	Rock & Roll	61	R&B			
28	Rock & Roll-2	62	6/8 Gospel			
29	Blues Boogie	63	6/8 Gospel-2			
30	Blues Boogie-2	64	Pop Groove			
31	Blues	JAZ	Z			
32	Blues-2	65	Swing			
33	Blues Shuffle	66	Swing-2			

67	Cool Jazz	
68	Cool Jazz-2	
69	Pop Swing	
70	Pop Swing-2	
71	Swing Fox	
72	Swing Fox-2	
73	Big Band	
74	Big Band-2	
75	Ragtime	
76	Ragtime-2	
77	Dixieland	
78	Dixieland-2	
79	Quick Step	
80	Quick Step-2	
COI	UNTRY	
81	Country	
82	Pop Country	
83	Country Rock	
84	3/4 Country	
85	Country Shuffle	
86	Country Quick Step	
LAT	IN	
87	Cha Cha	
88	Cha Cha-2	
89	Pop Cha Cha	
90	Pop Cha Cha-2	
91	Rhumba	
92	Rhumba-2	
93	Pop Rhumba	
-		_
	68 69 70 71 72 73 74 75 76 77 78 79 80 COO 81 82 83 84 85 86 LAT 87 88 89 90 91	68 Cool Jazz-2 69 Pop Swing 70 Pop Swing-2 71 Swing Fox 72 Swing Fox-2 73 Big Band 74 Big Band-2 75 Ragtime 76 Ragtime-2 77 Dixieland 78 Dixieland-2 79 Quick Step 80 Quick Step-2 COUNTRY 81 Country 82 Pop Country 83 Country Rock 84 3/4 Country 85 Country Shuffle 86 Country Shuffle 86 Country Quick Step LATIN 87 Cha Cha 88 Cha Cha-2 89 Pop Cha Cha 90 Pop Cha Cha-2 91 Rhumba 92 Rhumba-2

94	Pop Rhumba-2	
95	Bossa Nova	
96	Bossa Nova-2	
97	Tango	
98	Tango-2	
99	Jazz Samba	
100	Reggae	
	Reggae-2	
	Pop Reggae	
	DITIONAL	
103	March	
104	German March	
105	6/8 March	
106	Polka	
107	Pop Polka	
	Waltz	
109	Slow Waltz	
110	Vienna Waltz	
111	Musette	
PIAN	NIST	
112	Piano 8 Beat	
113	Piano Ballad	
114	Piano Boogie	
	Piano Jazz	
116	Piano Swing	
	Piano Twist	
118	Piano March	
119	Piano 6/8 March	
120	Piano Waltz	

II.	TAR	99	Viola	134	Analog Brass
	Nylon Guitar	100	Cello	135	Analog Brass 2
	Chorus Nylon Guitar	101	Contrabass	136	Dynamics Analog Brass
	Stereo Nylon Guitar	102	Tremolo Strings	137	Octave Synth Brass
	Steel Guitar	103	Pizzicato Strings	WO	OODWIND
	12 String Guitar	104	Orchestral Harp	138	Soprano Sax
	Jazz. Guitar	105	Timpani	139	Alto Sax
	Clean Guitar	106	Timpani 2	140	Tenor Sax
	Stereo Clean Guitar	107	Strings Ensemble	141	Baritone Sax
	Chord Clean Guitar	108	Strings Ensemble 2	142	Oboe
	Muted Guitar	109	Stereo Strings	143	English Horn
	Overdrive Guitar	110	Synth Strings	144	Bassoon
	Distortion Guitar	111	Stereo Synth Strings	145	Clarinet
	5Th Distortion	112	Stereo Synth Strings 2	146	Piccolo
	5Th Distortion 2	113	Analog String	147	Flute
	Analog Distortion	114	Slow Strings	148	Flute 2
	Analog Distortion Wah	115	Slow Strings 2	149	Recorder
	Guitar Harmonics	116	Choir Aahs	150	Pan Flute
S	SS	117	Stereo Aahs	151	Shakuhachi
	Acoustic Bass	118	Stereo Aahs 2	152	Shakuhachi 2
	Acoustic Bass 2	119	Synth Voice	153	Whistle
	Jazz Style	120	HK 80's	154	Ocarina
	A.Bass & Mute G.T.	121	Orchestra Hit	SYI	NTH
	Finger Bass	BRA	SS	155	Square Lead
	Velocity Bass	122	Trumpet	156	Analog Lead
	Pick Bass	123	Dark Trumpet	157	Lead Sine
	Mute Pick Bass	124	Wah Trumpet	158	Analog Electric
	Fretless Bass	125	Trombone	159	Sine Solo
	Slap Bass	126	Tuba	160	Sawtooth Lead
	Slap Bass 2	127	Muted Trumpet	161	Stereo Sawtooth
	Synth Bass	128	Horn	162	80's Synth
	Synth Bass 2	129	Stereo Synth Brass	163	Analog Signal
	Synth Bass 3	130	Brass Ensemble	164	Calliope Lead
R	INGS & ORCHESTRAL	131	Majestic Unison	165	Grand
	Violin	132	Synth Brass	166	Chiff Lead
	Violin 2	133	Synth Brass 2	167	Fruity Lead
					•

	g List SSIC
1	Chanson Du Toreador
2	Meditation
	Wiegenlied
	A Lover's Concerto
5	Whispering Hope
6	O Sole Mio
7	Auf Flugeln Des Gesanges
8	Santa Lucia
STA	NDARD
9	Deck The Halls
10	Old Folks At Home
11	Oh! Susanna
12	Jeanie With The Light Brown Hair
13	Long Long Ago
14	My Old Kentucky Home
15	Turkey In The Straw
16	Carry Me Back To Old Virginny
17	The Blue-Bells Of Scotland
18	Jingle Bells
19	Battle Hymne Of The Republic
20	Ode To Joy
21	La Cucaracha
22	Yellow Rose Of Texas
23	The Wabash Cannon Ball
24	Dreaming Of Home And Mother
25	Ring Ring De Banjo
	Die Forelle
FOI	
27	When The Saints Go Marching In
	Twinkle Twinkle Little Star
29	I've Been Working On The Railroad
	With Games
31	Way Hom
32	Yankee Doodle

33	My Darling Clementine
34	The House Of The Rising Sun
35	El Condor Pasa
36	Wiegenlied 2
37	Old Black Joe
38	The Quilting Party
39	The Colorado Trail
40	Shenandoah
41	Down In The Valley
42	Barbara Allen
43	Careless Love
44	Sweet Betsy From Pike
45	Jesse James
46	Skip To My Lou
47	London Bridge Is Falling Down
48	This Old Man
49	Polly Wolly Doodle
50	Sippin' Cider Through A Straw
51	Mary Had A Little Lamb
52	Blue Bird Waltz
PIAI	NO & KEYBOARD
53	Kaiser Walzer
54	Hanon Piano Fingering 1
55	Hanon Piano Fingering 2
56	Hanon Piano Fingering 3
57	Hanon Piano Fingering 4
58	Hanon Piano Fingering 5
59	Hanon Piano Fingering 6
60	Hanon Piano Fingering 7
61	Basic Tutorial Beyer Piano 8
62	Basic Tutorial Beyer Piano 12
63	Basic Tutorial Beyer Piano 13
64	Basic Tutorial Beyer Piano 14
65	Basic Tutorial Beyer Piano 15
66	Basic Tutorial Beyer Piano 16
67	Basic Tutorial Beyer Piano 18

68	Basic Tutorial Beyer Piano 19			
69	Basic Tutorial Beyer Piano 20			
70	Christmas Eve			
71	Beyer Eight Degrees Jump Etude			
72	Old Folks At Home (Piano)			
73	A Little Polish Dance			
74	Larghetto			
75	Minuet 2			
76	Prelude			
77	Duke Aria From "The Rigoletto"			
78	The Happy Farmer			
79	Dance Of The Four Swans From "Swan Lake"			
80	Jesus Saviour Pilot Me			
81	Old Macdonald Had A Farm			
82	2-Part Invention No.13 In A Minor BWV 784			
83	Musette			
84	Bourree			
85	Carl Czerny 599 NO92			
86	Away In A Manger			
87	Marriage Of Figaro			
88	Angels We Have Heard On High			
89	Waltz			
90	Did You Ever See A Lassie			
91	Old France			
92	Santa Claus Is Coming To Town			
93	Minuet 3			
94	In The Theatre			
95	Alfredo And Violetta Column Tower Duet			
96	Als Die Alte Mutter Mich Noch lehrte Singen			
97	Menuett G Dur 3			
98	Knight			
99	Gavotte			
100	The Angels Singing			